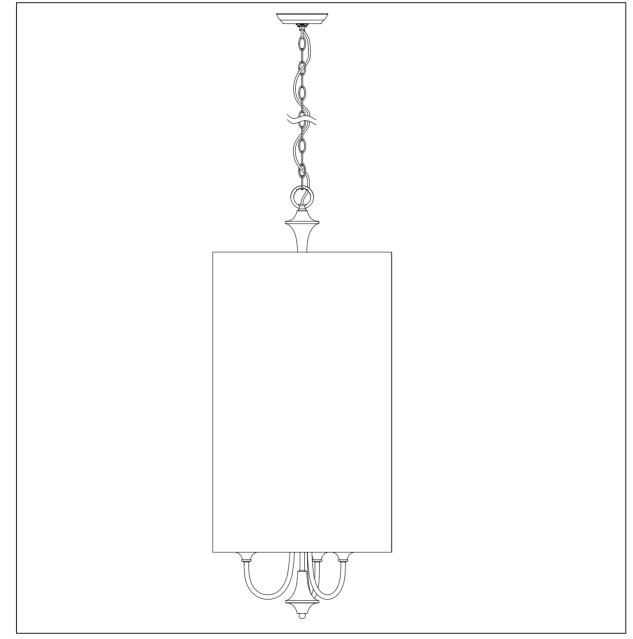


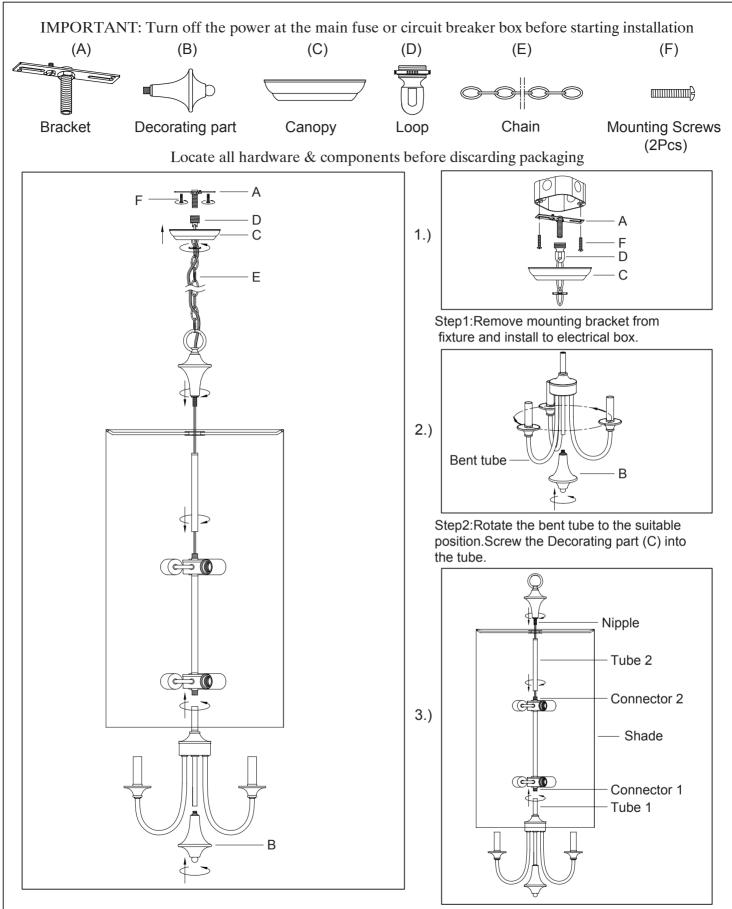
PRODUCT NAME : Bongo 6-Light Pendant ITEM NUMBER: 10018

Please consult your electrician for hanging fixture and wiring.



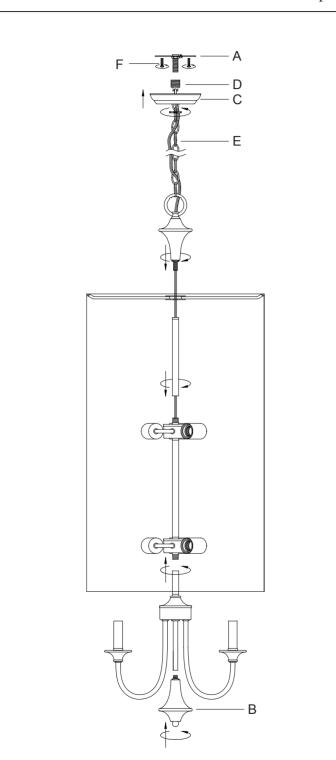
Bulb (not included): 6x60W Medium Base Bulb

MADE IN CHINA Page 1 of (3)

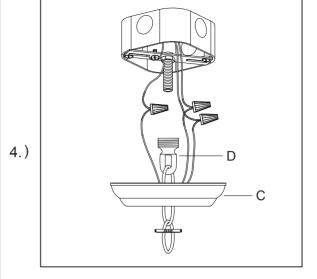


Cleaning & Care: Clean with soft cloth and a mild detergent. Do not use abrasive cleaner.

Step3:Screw the tube 1 into the Connector 1 and tighten.Screw the tube 2 into the Connector 2 and tighten.Place shade on the Tube 2 and tighten with the Nipple. IMPORTANT: Turn off the power at the main fuse or circuit breaker box before starting installation



Locate all hardware & components before discarding packaging



Step3:Install top loop to center stem and attach appropriate amount of chain to loop to achieve desired mounting height. Thread wire through every 3rd loop of chain.Remove ring from loop and slide down chain. Place canopy onto chain and let slide to top of fixture. Install nipple and cross bar into top of chain loop. Wire fixture to wires in outlet box. Copper wire is for Ground. Pull canopy through screw ring up chain to ceiling and tighten securely.

Cleaning & Care: Clean with soft cloth and a mild detergent. Do not use abrasive cleaner.