

# Installation Guide For Style PAX9007MBK

### Tools Required



#### **Light Source**



1BULBREQUIRED BULBNOTINCLUDED

#### **△** Warnings and Cautions

Turn off the electricity at the circuit breaker before installation. Consult a licensed electrician if in doubt about installation.

Turn off power to the fixture and allow the bulbs to cool before replacing.

#### **Package Contents**

**Preparation**: Identify and inspect all parts before beginning the installation.

Missing or damaged parts? Contact your original place of purchase.

#### **PARTS BAG**



A Mounting Screw








C Fixture Loop

Fixture Body x 1 D



## Table of Contents



